
GEFRAN

OIL FILLED MELT PRESSURE TRANSMITTERS

WE PERFORMANCE LEVEL 'c' SERIES

Output 4...20mA



The WE Performance Level 'c' series of Gefran, are pressure transmitters for using in High temperature environment.

The main characteristic of this series is the capability to read temperature of the media up to 315°C.

The constructive principle is based on the hydraulic trasmission of the pressure.

The fluid-filled system assures the temperature stability. The phisical measure is transformed in a electrical measure by means the strain-gauge technology.

MAIN FEATURES

- · Pressure ranges from: 0-17 to 0-1000 bar / 0-250 to 0-15000 psi
- Accuracy: < ±0.25% FSO (H); < ±0.5% FSO (M)
- · Fluid-filled system for temperature stability
- · Oil filling meets FDA requirements CFR 178.3620 and CFR 172.878
- · Oil filling volume: WE0 (30mm3); WE1, WE2, WE3 (40mm3)
- 1/2-20UNF, M18x1.5 standard threads; other types available on request
- · Other diaphragms available on request
- · Autozero function on board / external option
- 17-7 PH corrugated diaphragm with GTP+ coating

GTP+ (advanced protection) Coating with high resistance against corrosion, abrasion and high temperature

AUTOZERO FUNCTION

All signal variations in the absence of pressure can be eliminated by using the Autozero function.

This function is activated by closing a magnetic contact located on the transmitter housing.

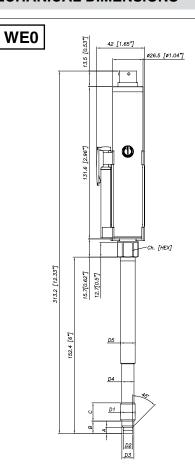
The procedure is permitted only with pressure at zero.

TECHNICAL SPECIFICATIONS

Accuracy (1)	H <±0.25%FSO (1001000 bar) M <±0.5%FSO (351000 bar)	
Resolution	16 bit	
Measurement range	017 a 01000bar 0250 a 015000psi	
Maximum overpressure (without degrading performances)	2 x FS 1.5 x FS oltre i 500bar/7500psi	
Measurement principle	Extensimetric	
Power supply	1330Vdc	
Maximum current absorption	23mA (40mA with relay optional)	
Output signal Full Scale FSO	20mA	
Zero balance (tollerance ± 0.25% FSO)	4mA	
Response time (1090% FSO)	8ms	
Output noise (RMS 10-400Hz)	< 0.025% FSO	
Calibration signal	80% FSO	
Power supply polarity reverse protection	YES	
Compensed temperature range housing	0+85°C	
Operating temperature range housing	-30+85°C	
Storage temperature range housing	-40+125°C	
Thermal drift in compesated range: Zero / Calibration / Sensibility	<0.02% FSO/°C	
Diaphragm maximum temperature	315°C / 600°F	
Zero drift due to change in process temperature (zero)	< 0.04 bar/°C	
Standard material in contact with process medium	Diaphragm: • 17-7 PH corrugated diaphragm with GTP+ Stem: • 17-4 PH	
Thermocouple (model WE2)	STD : type "J" (isolated junction)	
Protection degree (with 6-pole female connector)	IP65	
FSO = Full scale output : (1) BFSL method (Best Fit Straight Line): includes combined		

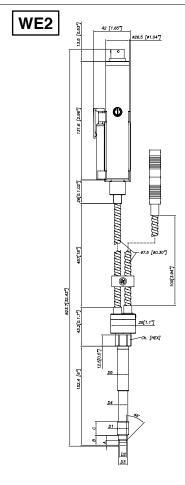
effects of Non-Linearity, Hysteresis and Repeatability.

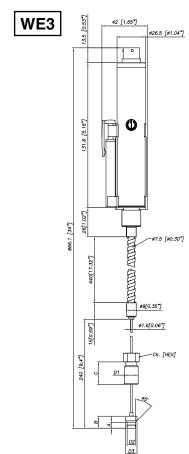
MECHANICAL DIMENSIONS

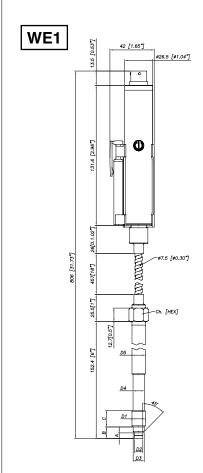


D1	1/2 - 20UNF
D2	ø7.8 -0.05 [ø0.31" -0.002]
D3	Ø10.5 -0.025 [Ø0.41" -0.001]
D4	ø10.67 [ø0.42"]
D5	ø12.7 [ø0.5"]
A	5.56 -0.26 [0.22" -0.01]
В	11.2 [0.44"]
С	15.74 [0.62"]
Ch [Hex]	16 [5/8"]

[Hex]	[5/8"]	
D1	M18x1.5	
D2	ø10 -0.05 [ø0.394" -0.002]	
D3	Ø16 -0.08 [Ø0.63" -0.003]	
D4	Ø16 -0.4 [Ø0.63" -0.016]	
D5	ø18 [ø0.71"]	
A	6 -0.26 [0.24" -0.01]	
В	14.8 -0.4 [0.58" -0.016]	
С	19 [0.75"]	
Ch [Hex]	19 [3/4"]	







NOTE: dimensions refer to rigid stem length option "4" (153 mm - 6")

WARNING: For installation use a maximum tightening torque of 56 Nm (500 in-lb)

SELF DIAGNOSTICS

Below the conditions detected by the sensor self-diagnostics:

- · Cut cable / device non connected / broken power supply, output <3.6mA
- · Pin detachment, output >21mA
- · Pressure above 200% of the span, output >21mA
- · Voltage monitor in case of overvoltage/undervoltage/voltage variation in the electronics, output <3.6mA
- · Program sequence error, output <3.6mA
- · Overtemperature on the electronics, output <3.6mA
- · Error on the primary element output or on the first amplification stage, output <3.6mA

OPTIONAL RELAY OUTPUT FOR EXCESS PRESSURE PROTECTION

Safety relay characteristics:

- · Activation threshold to be defined in the order code
- · Rated carry current: 1A
- · Rated voltage: 24Vdc ± 20%
- · Switch accuracy: 2 x sensor accuracy
- · Hysteresis: 2% FSO

SUPPLY	OUTPUT	RELAY STATUS
OFF	-	OPEN
ON	< X%fs	CLOSED
ON	> X%fs	OPEN
ON	output < 3,6mA	OPEN
ON	output > 21mA	OPEN

NAMUR COMPLIANCE

The sensors are tested according to Namur NE21 recommendations. The same compatibility is valid for the NE43 Namur recommendation with the following sensor behaviour in case of breakdown:

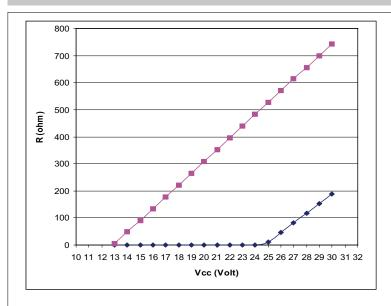
- · Cut cable: breakdown information as the signal is <3,6mA
- · Device not connected: breakdown information as the signal is <3,6mA
- Broken power-supply: breakdown information as the signal is <3,6mA or in case of performance problems:
- · most common failures on primary sensors: the signal goes to>21mA

Note: in all the remaining situations, the output signal is always included between 3,6 and 21mA.



Recommendation: the error level set by the customer (e.g. maximum pressure value) has to be inside the nominal range.

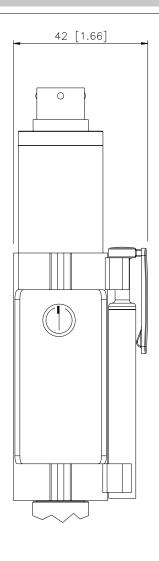
LOAD DIAGRAM



The diagram shows the optimum ratio between load and power supply for transmitters with 4...20mA output.

For correct function, use a combination of load resistance and voltage that falls within the two lines in the graph above.

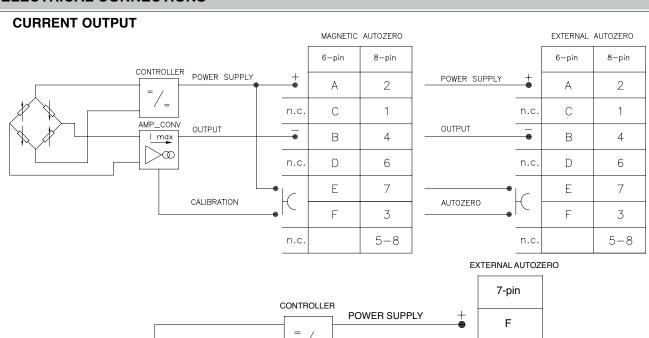
AUTOZERO FUNCTION

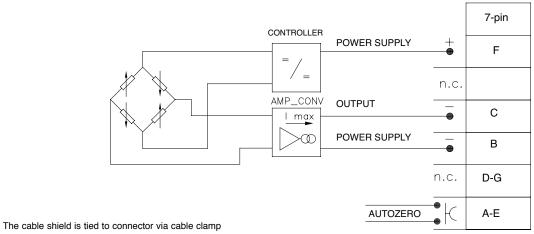


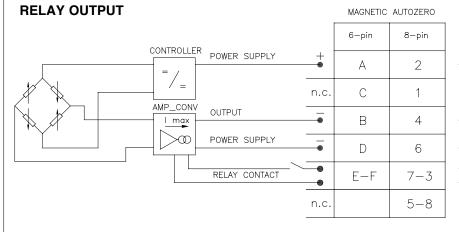
The Autozero function is activated through a magnetic contact (external magnet supplied with the sensor).

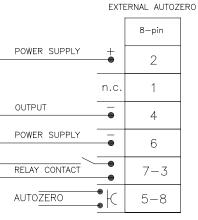
See the manual for a complete Autozero function explanation.

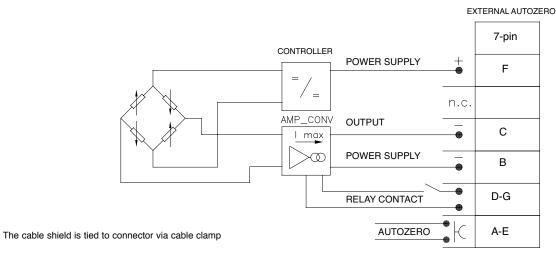
ELECTRICAL CONNECTIONS





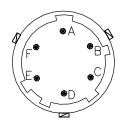




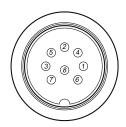


ELECTRICAL CONNECTIONS

6 pin connector VPT07RA10-6PT2 (PT02A-10-6P)



8 pin connector (Binder) M16 DIN/EN45326 (09-0173-00-08)



7 pin connector (AMPHENOL) 62IN-5016-10-7P-4-M



C08WLS

ACCESSORIES

Connectors

6-pin female connector (IP65 protection degree)
7-pin female connector (IP65 protection degree)
CON345
8-pin female connector (IP65 protection degree)
CON027

Extension cables 6-pin connector with 8m (25ft) cable

6-pin connector with 15m (50ft) cable
6-pin connector with 25m (75ft) cable
6-pin connector with 30m (100ft) cable
6-pin connector with 30m (100ft) cable
6-pin connector with 8m (25ft) cable
8-pin connector with 15m (50ft) cable
6-pin connector with 15m (50ft) cable
7-15wLs8
8-pin connector with 25m (75ft) cable
7-25wLs8
8-pin connector with 30m (100ft) cable
7-25wLs8
8-pin connector with 30m (100ft) cable
7-25wLs8
8-pin connector with 30m (100ft) cable

Accessories

Mounting bracket SF18 Dummy plug for 1/2-20UNF **SC12** Dummy plug for M18x1.5 SC18 Drill kit for 1/2-20UNF KF12 Drill kit for M18x1.5 KF18 Cleaning kit for 1/2-20UNF **CT12** Cleaning kit for M18x1.5 CT18 Fixing pen clip **PKIT 379** Autozero pen **PKIT 378**

Thermocouple for WE2 model


Type "J" (153mm - 6" rigid rod) TTER 601

code		
Conn.	Wire	
A-2	Red	
B-4	Black	
C-1	White	
D-6	Green	
E-7	Blue	
F-3	Orange	
5	Grey	
8	Pink	

Cable color

ORDER CODE

RoHS directivemachinery directive



GEFRAN reserves the right to make any kind of design or functional modification at any moment without prior notice.

Electrical installation requirements and Conformity certificate are available on our web site: www.gefran.com